MANCHESTER 1824

The University of Manchester

Manchester Centre for Audiology and Deafness (ManCAD)

Introduction

- Cochlear implant (CI) candidacy criteria have been expanding to include individuals with residual hearing
- Improvements in electrode design and surgical technique have made hearing preservation cochlear implantation (HPCI) possible
- Electroacoustic stimulation (EAS) utilize a hearing aid alongside the CI to amplify residual hearing
- Research has shown some benefits from residual low-frequency hearing after HPCI
- More understanding of the 'real-life' benefits of HPCI in the paediatric population is needed to guide clinical decision-making

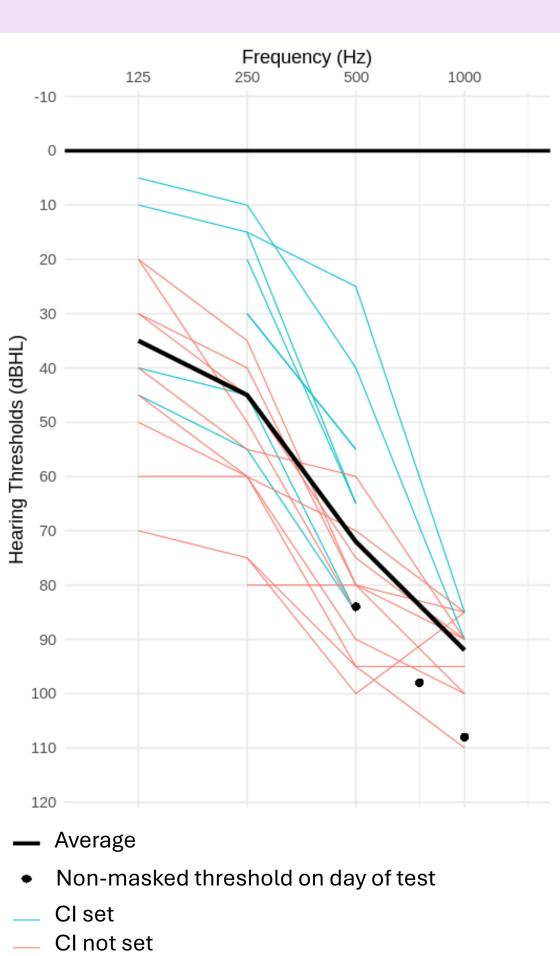
Aims:

1) To meaningfully evaluate the 'real-life' benefit of preserved lowfrequency acoustic hearing in children with CI using a test battery 2) To evaluate the effect of accounting for hearing preservation in CI programming on real-life benefit in children with HPCI

Participants

19 ears (\geq 6 and <18 years old) who underwent CI with the aim of hearing preservation

Deve e gravalai e	
Demographic	Summary
Age at test (years)	Mean = 11.37
	SD = 2.43
Age at implantation (years)	Mean = 7.58
	SD = 3.11
Duration of CI use (years)	Mean = 3.58
	SD = 2.76
Sex	13 Males (68.4%)
	6 Females (31.6%)
CI configuration	17 Bilateral (89.5%)
	2 Unilateral (10.5%)
Side tested	10 Right (52.6%)
	9 Left (47.4%)
Latest post-op LFPTA (dBHL)	Mean = 53.3
	SD = 18.8
CI programmed according to	8 CI set (42.1%)
LF thresholds	11 CI not set (57.9%)
EAS use	2 Yes (89.5%)
	18 No (10.5%)



LFPTA: Average thresholds at 125, 250 and 500Hz; CI set: CI programmed with reference to residual hearing thresholds.

Figure 1. Combined audiogram.

Acknowledgements:

YW is funded by the Dr Isabel Clifton Cookson Scholarship (dual-award PhD programme between The University of Manchester and The University of Melbourne). This study was funded by Cochlear Research and Development Limited (grant numbers: IIR-2184) and supported by the NIHR Manchester Biomedical Research Centre (CPMS ID 51724).

THE 'REAL-LIFE' BENEFITS OF HEARING PRESERVATION COCHLEAR **IMPLANTATION IN THE PAEDIATRIC POPULATION**

Yuhan Wong^{1,2}, Mark Sladen³, Josef Schlittenlacher⁴, Karyn L Galvin², Iain A Bruce³, Karolina Kluk¹

1 Manchester Centre for Audiology and Deafness, Division of Psychology, Communication and Human Neuroscience, The University of Manchester, Manchester, UK 2 Department of Audiology and Speech Pathology, School of Health Sciences, The University of Melbourne, Melbourne, Australia 3 ENT Department, Royal Manchester Children's Hospital, Manchester University NHS Foundation Trust, Manchester, UK 4 Department of Speech, Hearing and Phonetic Sciences, University College London, London, UK

Methods

Test battery

- 1) Speech-in-noise perception BKB-SIN test with speech and noise collocated and then spatially separated
- 2) Complex pitch direction discrimination 2-alternative forced choice, participants asked to identify the higher-pitched tone
- 3) Melodic identification 12 melody clips of well-known songs, participants asked to identify song presented
- 4) Prosody perception 10 sentences, participants asked to the stressed word in each sentence
- 5) Threshold equalizing noise (TEN) test

<u>Protocol</u>

Participants underwent test battery in two conditions:

- 1) Test condition (HPCI): CI + use of natural hearing or electroacoustic stimulation
- 2) Control condition (CI-only): CI with ear canal plugged

Results (1)

Results trended in the expected direction for all tests (more so in music perception tests) but differences were not statistically significant

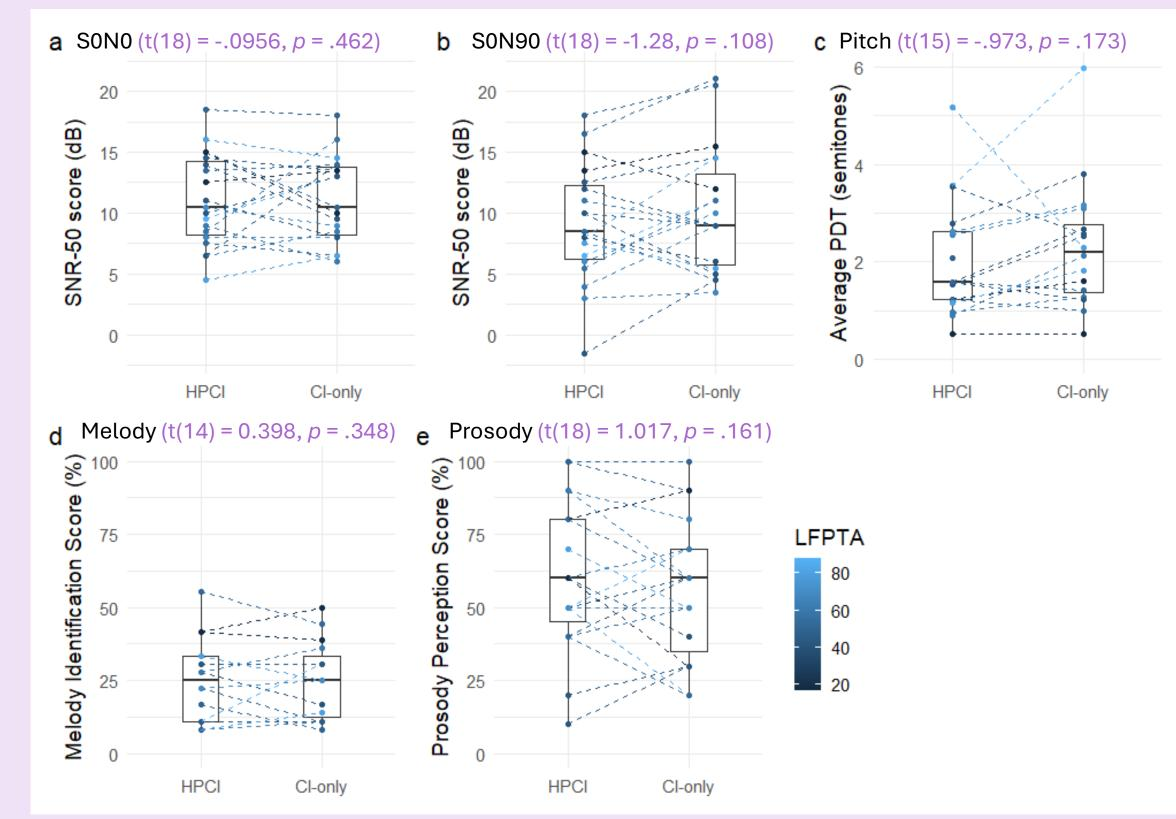


Figure 2. Scores in the HPCI and CI only conditions for (a) speech perception in collocated noise, (b) speech perception in spatially separated noise, (c) pitch discrimination, (d) melody identification, and (e) prosody perception. PDT: pitch discrimination threshold.

Results (2)

Discussion

- Study limited by small sample size
- Wide range of LFPTA (17-88 dBHL) with only two ears using amplification with EAS
- Excitation patterns show that the "average" participant (001) was not receiving much LF acoustic information
- Thresholds on day of test were ~10dB worse than latest clinical thresholds
- Residual low-frequency hearing after HPCI not enough to give meaningful benefit on the outcome measures used

Directions for future research

- with HPCI
- Explore the use of other outcome measures that mimic other 'real-life' listening situations (e.g. localisation, emotion perception) Investigate why the EAS is not well-utilized in children with HPCI through
- qualitative studies

References

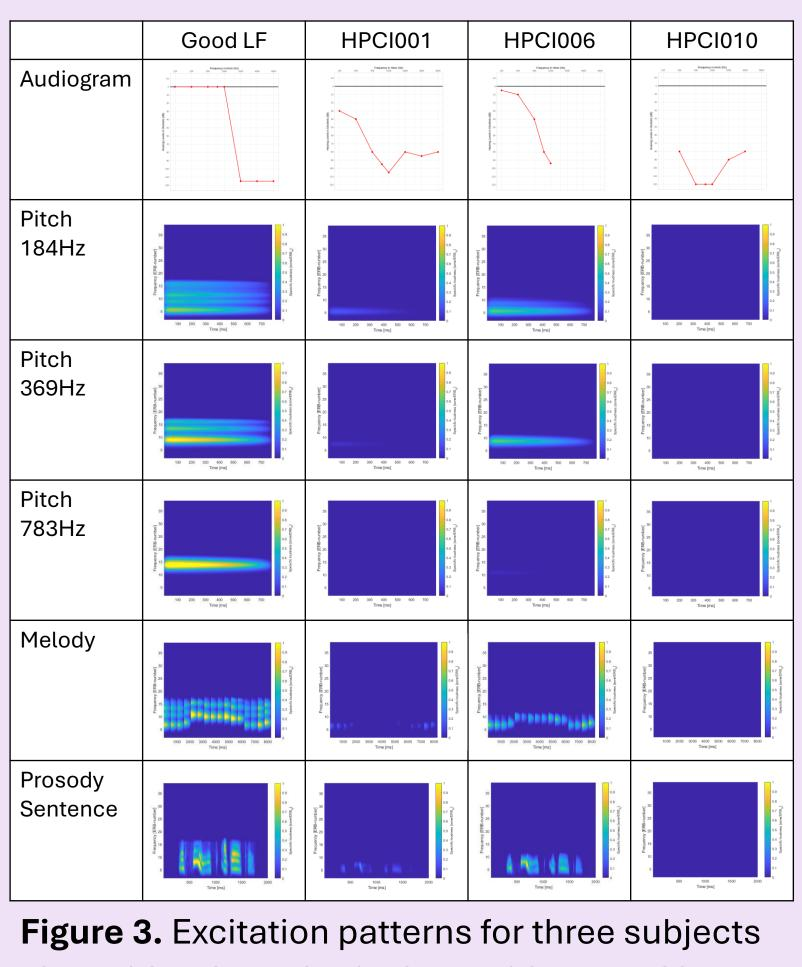
Bruce, I., Schaefer, S., Kluk, K., Nichani, J., Odriscoll, M., Rajai, A., & Sladen, M. (2023). 'Real-life'benefit of hearing preservation cochlear implantation in the paediatric population: a single-site case–control study. BMJ open, 13(5), e067248.

Schaefer, S., Sahwan, M., Metryka, A., Kluk, K., & Bruce, I. A. (2021). The benefits of preserving residual hearing following cochlear implantation: a systematic review. International journal of audiology, 60(8), 561-577.





Unable to meaningfully compare the 'CI set' group to the 'CI not set' group as LFPTA was significantly better in the former (40.1 vs 63.0 dBHL, p = .005)



alongside a hypothetical ear with normal lowfrequency thresholds

Determine if proper amplification would lead to better outcomes children

